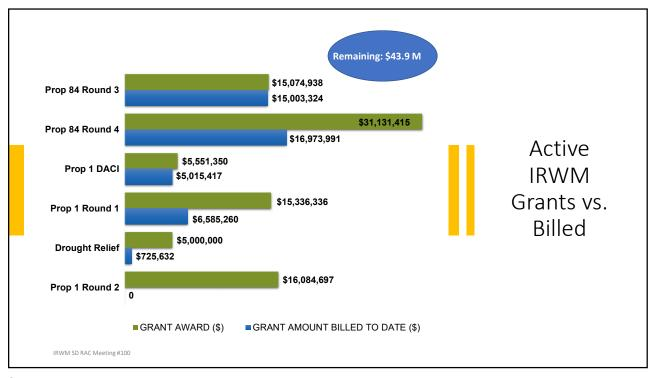
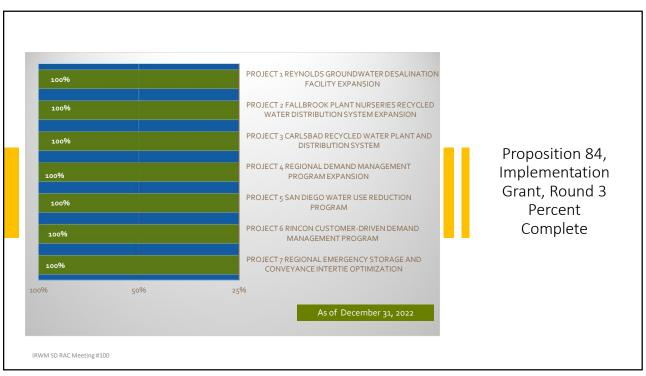
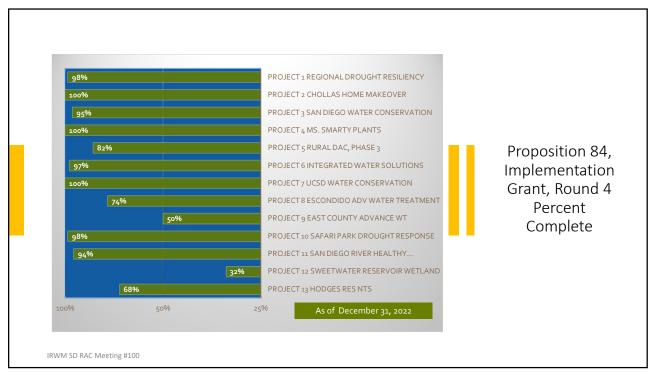



		Proposition 50	\$25.0M \$1.0M	18	18	\$25.0M \$1.0M
		Proposition 84, Plan		1	1	
		Proposition 84, Round 1	\$7.9M	11	11	\$7.9M
		Proposition 1, Plan Update	\$250K	1	1	\$250K
		Proposition 84, Round 2	\$10.5M	7	7	\$10.5M
		Proposition 84, Round 3	\$15.1M	7	6	\$15.0M
		Proposition 84, Round 4	\$31.1M	13	2	\$17.0M
					_	
	Can Diago	Proposition 1, DACI	\$5.6M	9	7	\$5.0M
	San Diego	Proposition 1, Round 1	\$15.3M	7	0	\$6.6M
	IRWM Financial	Donald Ballof	ĆE ONA	4	0	Ć72EV
		Drought Relief	\$5.0M	4	0	\$725K
	Summary	Proposition 1, Round 2	\$16.0M	6	0	\$0
	•	Total	\$132.8M	84	53	\$88.9M
		Notes:				
		* Completed grant programs are highighted in gray.				
		* Data as of February 1, 2023				















\_



